

LSST Processing on AWS Platform

Dino Bektesevic (Univ of Washington) Sanjay Padhi (AWS) Todd Miller (Univ of Wisconsin) Hsin-Fang Chiang, Yusra AlSayyad, Meredith Rawls (LSST)

> Petabytes to Science Data Inclusion Revolution Nov 8, 2019

> > Petabytes to Science • Boston • Nov 6-8, 2019





- After the last Kavli workshop, a team from AWS, LSST, and HTCondor has been assembled to do a Proof of Concept.
- Goal: Cloud deployment of LSST Data Release Production
- In LSST Operations, ~annual data releases of image & catalog products. Data processing with all pipelines instrument signature removal, calibration, coadd, detection, object characterization, forced photometry, etc.
- Complex workflow with many many jobs.
 In the PoC we've scaled up to a "tract"-size workflow:
 ~7000 input raw images, 27,000 jobs → ~10% of 1 LSST night.
 DRP Y1 ~10 million jobs





- Easy to get lots of machines, hard to use them
- Workload (& worker) management system
 - Sometimes machines will crash...
 - Some jobs are bigger than others...
 - Some jobs depend on others...
 - ... that's OK, HTCondor takes care of it.
 - Sometimes you need more machines...
 - ... that's OK, use *condor_annex* to get them.
 - condor_annex dynamically expands an existing pool
 - this tutorial will use an AWS instance, but it could be your laptop or a dedicated server



HTCondor Annex



condor_annex [-**aws-region** < region>] -**setup** [FROM INSTANCE|[/full/path/to/access/key/file [/full /path/to/secret/key/file]]]

condor_annex [-aws-on-demand] -annex-name < name of the annex> -count < integer number of instances> [-aws-on-demand-*] [common options]

condor_annex [-aws-spot-fleet] -annex-name <name of the annex> -slots <integer weight> [-awsspot-fleet-*] [common options]

condor_annex -annex-name <name of the annex> -duration hours

condor_annex [-annex-name <name of the annex>] -status [-classad]

condor_annex -check-setup

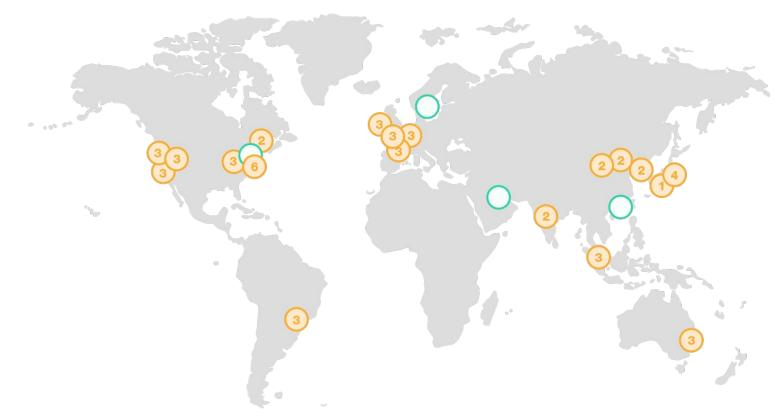
condor_annex <condor_annex options> status <condor_status options>

https://htcondor.readthedocs.io/en/stable/man-pages/condor_annex.html

AWS Global Infrastructure

22 Regions – 69 Availability Zones – 155 Edge Locations

11 Regional Edge Caches in 65 cities across 29 countries



The AWS Secret Region is designed and built to meet the regulatory and compliance requirements of DOD, IC, etc.





Virtual Server Hosting, Container management, and Serverless Computing



Amazon EC2

Provides resizable cloud-based compute capacity in the form of EC2 instances, which are equivalent to virtual servers



Amazon EC2 Container Service

A highly scalable, high performance container management service



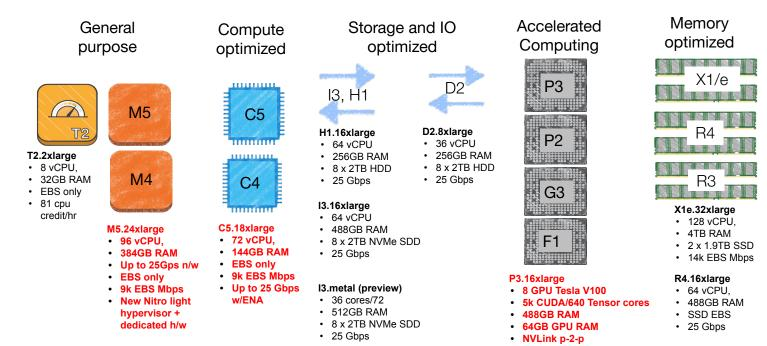
AWS Lambda

Run code without thinking about servers.



Heterogeneity in Compute Resource Instance Types & CPU





Selection of different Intel Xeon processors

- 2.3/2.4 GHz Intel Broadwell/Haswell CPUs: M4, I3, H1, D2, G3, P3/2 instance types
- 2.9 GHz Intel Haswell CPUs: C4
- 2.5 GHz Intel Platinum CPUs: w/AVX-512 instruction set: M5
- 3.0 GHz Intel Platinum CPUs: w/AVX-512 instruction &set Turbo up to 3.5Ghz: C5

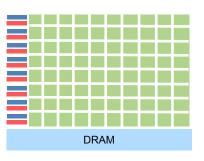




CPU

Control	ALU	ALU	Control	ALU	ALU	
	ALU	ALU		ALU	ALU	
Cache			Cache			
DRAM			DRAM			
Control	ALU	ALU	Control	ALU	ALU	
	ALU	ALU		ALU	ALU	
Cache			Cache			
DRAM			DRAM			

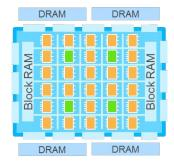
- 10s-100s of processing cores
- Pre-defined instruction set & datapath widths
- Optimized for general-purpose computing



GPU

- 1,000s of processing cores
- Pre-defined instruction set and data path widths
- Highly effective at parallel execution

FPGA



- Millions of programmable digital logic cells
- No predefined instruction set or datapath widths
- Hardware timed execution



Relational Database Service



Amazon Relational Database Service (Amazon RDS) makes it easy to set up, operate, and scale a relational database in the cloud. It provides cost-efficient and resizable capacity while automating time-consuming administration tasks such as hardware provisioning, database setup, patching and backups. It frees you to focus on your applications so you can give them the fast performance, high availability, security and compatibility they need.

Amazon RDS is available on several database instance types - optimized for memory, performance or I/O - and provides you with six familiar database engines to choose from, including Amazon Aurora, PostgreSQL, MySQL, MariaDB, Oracle Database, and SQL Server. You can use the AWS Database Migration Service to easily migrate or replicate your existing databases to Amazon RDS.

Inderstanding Amazon Relational Database Service 1:53)	

Amazon RDS database engines

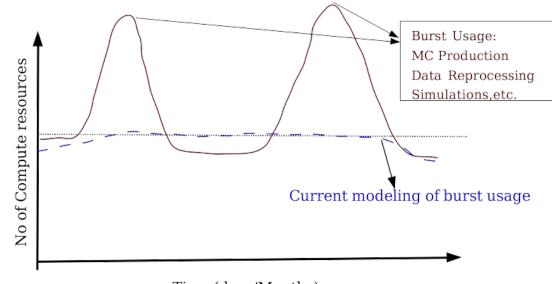


https://aws.amazon.com/rds/



Elasticity is an essential element





Time (days/Months)

Finite number of resources by the experiments (Compute as well as Storage)

"Burst" usage is modeled using delays (~months) due to (re)processing capabilities

Elasticity in the system is really essential



x 4 bytes

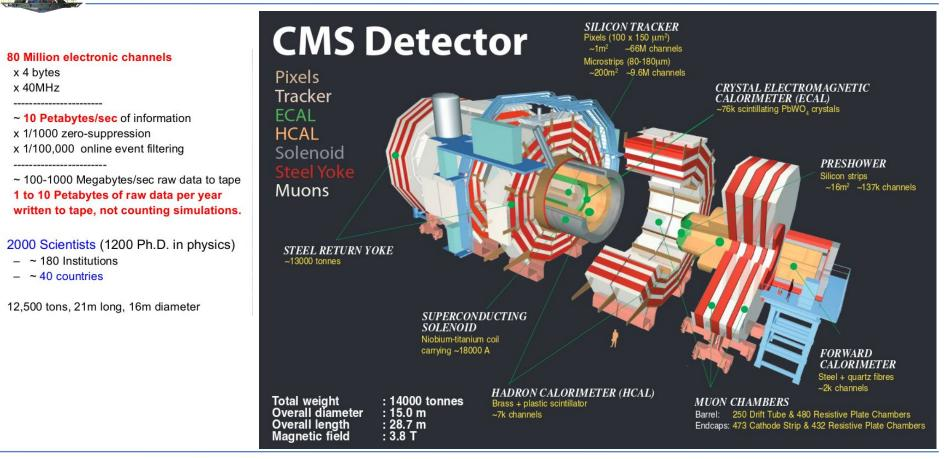
x 40MHz

~ 40 countries

•

Use Cases: Elasticity

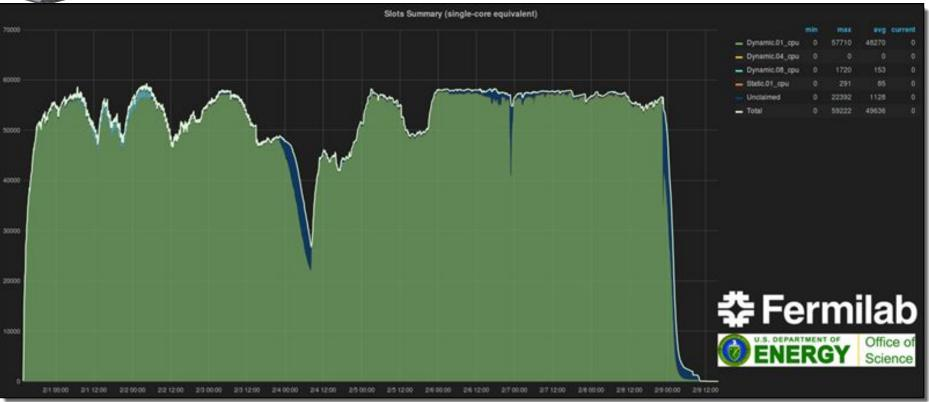






Elasticity in Computing: On demand auto-expansion to AWS

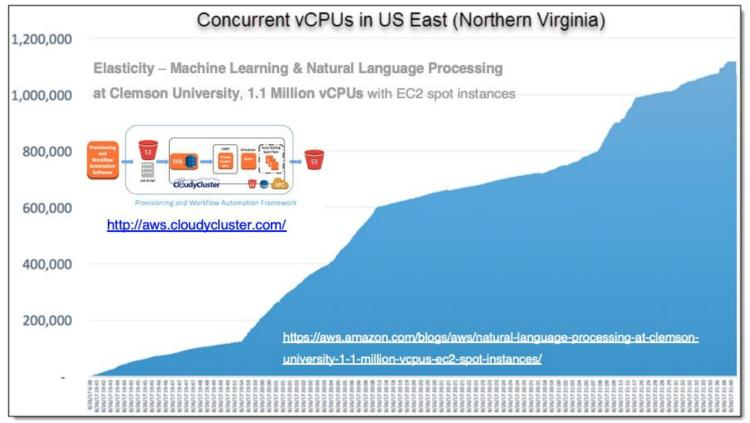




~60,000 slots using AWS spot instances. A factor of 5 larger than Fermilab capacity! <u>https://aws.amazon.com/blogs/aws/experiment-that-discovered-the-higgs-boson-uses-aws-to-probe-nature/</u>











Guinness World Records title for fastest time to analyze 1,000 human genomes



The <u>Amazon EC2 F1 instances</u>, with Xilinx Virtex UltraScale+ field programmable gate arrays (FPGAs), were used for 1,000 diverse pediatric genomes.

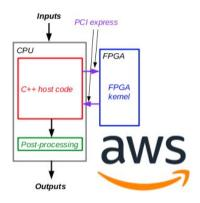
The study was completed in 2 hours and twenty-five minutes..

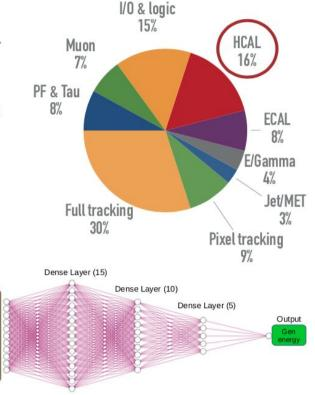
https://www.prnewswire.com/news-releases/childrens-hospital-of-philadelphia-and-edico-genome-achieve-fastest-ever-analysis-of-1 000-genomes-300540026.html





- HCAL local reconstruction contributes significantly to HLT compute time
- ML+FPGA as co-processor can reduce HCAL local reco. compute time by up to ×4
- Tested using AWS FPGAs





Inputs

TS0

TS1 TS2 TS3 TS4 TS5 TS6 TS7 in iq iq depth

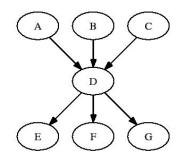




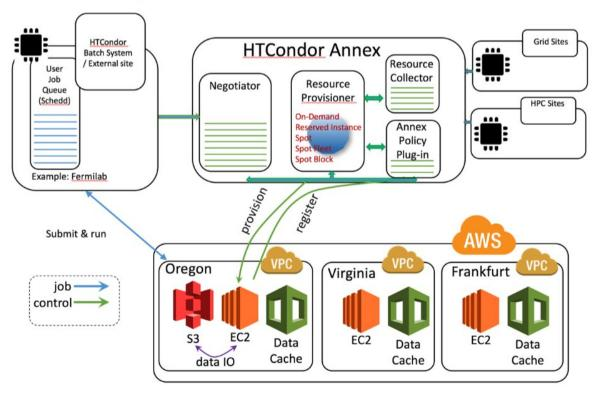
Features (examples):

Supports CPUs, GPUs and FPGAs Checkpoint and Migration Remote System Calls Matchmaking mechanisms Monitoring and Controls

(Optional) File In/Out to S3 DAGs



Architectural design





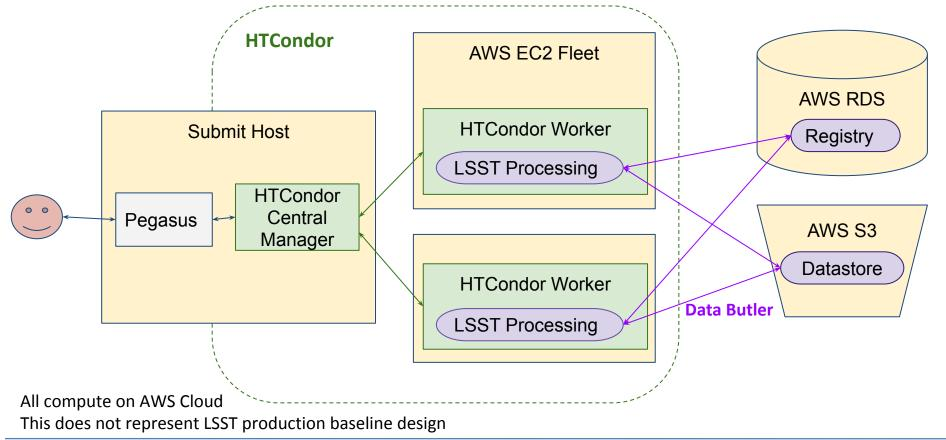


- LSST Pipelines use "Data Butler" for all data access
- Butler hides data formats and locations from pipelines. Internal DB registry to track datasets.
- AWS backend:
 - S3 datastore -- where science files are stored
 - RDS PostgreSQL registry
- Each processing job talks to S3 & RDS



PoC Architecture View

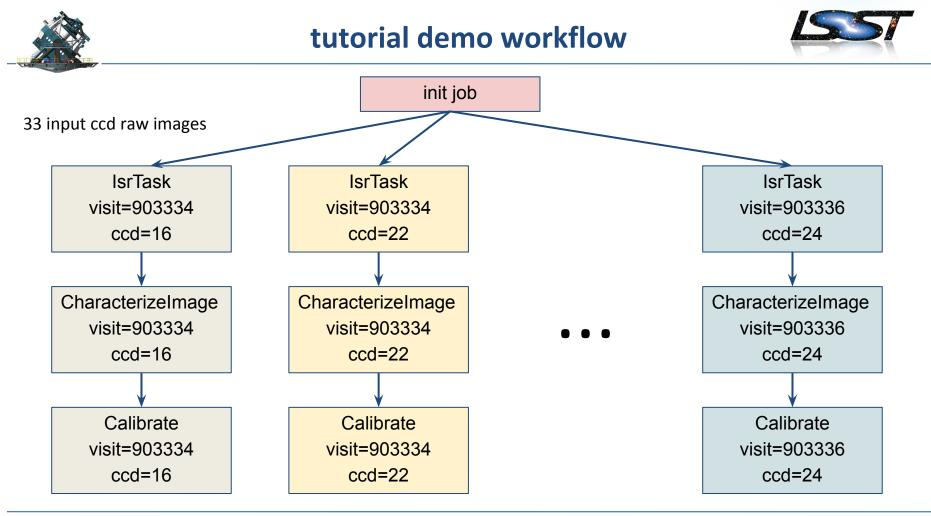








- Launch an EC2 instance
- Setup your credentials on your instance
- Run an example instrument signature removal (ISR) task
- Find the outputs of your ISR job
- Submit a workflow of jobs
- Add Annex workers to the HTCondor pool
- See your workflow jobs run







- On your piece of paper, you have
 - Login name: aws-lsst01
 - Password
 - AWS Access Key ID: AKI....
 - AWS Secret Access Key



Input them when you run setUpCredentials.sh

 In Step 1.9, you will create your SSH key pair and download a yourName.pem file





Step-by-step tutorials at

https://confluence.lsstcorp.org/display/DM/Tutorials+at+the+Kavli+workshop

& Please talk to us in the hack sessions!